DX Series (Terminal shaped V, H)

Combines two coin cells using laser welding technology to obtain a rated voltage of 5.5V. Available in either vertical or horizontal terminal leads, they are 11.5 mm in diameter by 5 mm high. They deliver 0.33 F-among the highest capacitance in the industry. They are ideal for IC memory and other back-up, and of particular value where down-sizing is desired.

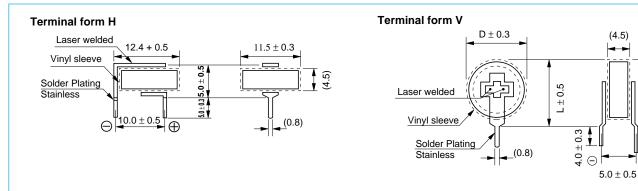


(4.5)

 5.0 ± 0.3

(+)

Construction and Dimensions



Specifications	Performance						
Temperature range (°C)		-2	5 to +70				
Capacitance tolerance (%)		-2	0 to +80				
	Capacitance (F)	0.047	0.1	0.22	0.33		
nternal resistance at 1KHz	Internal resistance (Ω)	120	75	75	75		
Stability at low & high emperature	Change in capacitance Internal resistance	l	: 20°C				
ndurance	Test time		1000 hrs Within ±30% of the initial measured value				
70°C)	Change in capacitance	V					
Applied ripple current)	Internal resistance	Internal resistance Within four			Within four times the initial specified value		
Max. storage temp. (70°C)	Test time 1000hrs. Same as Endurance						

Standard Ratings

ELNA Part No.	Rated Volt (V)	Capacitance (F)	Internal Resistance (Ω)	øD x L (mm)
DX-5R5 🗆 473	5.5	0.047	≤120	11.5 x 13.5
DX-5R5 🗆 104	5.5	0.1	≤75	11.5 x 13.5
DX-5R5 🗆 224	5.5	0.22	≤75	11.5 x 13.5
DX-5R5 🗆 334	5.5	0.33	≤75	11.5 x 13.5


217

□ Select from V or H

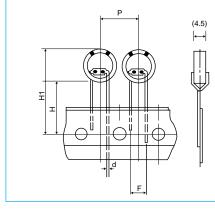
DX

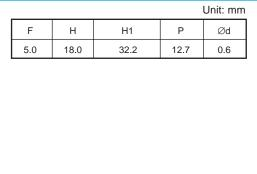
DX-L Series (T20 Taping)

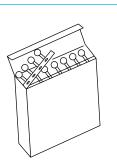
Ideal for use with automated insertion equipment, these laser-welded capacitors feature round leads, and are available in tape-and-reel styles. They have a rated voltage of 5.5V, in a capacitance range from 0.047 to 0.33F. Excellent for IC memory back-up.



Construction and Dimensions (T20 Taping)







Only Available in L Shape Terminal Lead Package Quantity: 750 pcs/box

Specifications	Performance					
Temperature range (°C)		-25	to +70			
Capacitance tolerance (%)	-20 to +80					
	Capacitance (F)	0.047	0.1	0.22	0.33	
Internal resistance at 1KHz	Internal resistance (Ω)	120	75	75	75	
Stability at low & high temperature	Change in capacitance Internal resistance		Within ±30% of value at 20°C Less than five times of the value at 20°C			
Endurance (70°C)	Test time Change in capacitance		1000 hrs Within ±30% of the initial measured value			
(Applied ripple current)	Internal resistance		Within four times the initial specified value			
Max. storage temp. (70°C)	Test	time 1000hrs.	Same as Endura	nce		

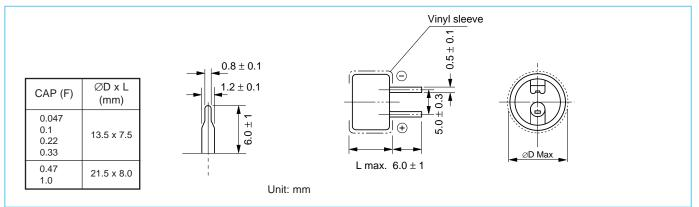
ELNA Parts No.	Rated Volt (V)	Capacitance (F)	Internal Resistance (Ω)
DX-5R5L473-T20	5.5	0.047	≤120
DX-5R5L104-T20	5.5	0.1	≤75
DX-5R5L224-T20	5.5	0.22	≤75
DX-5R5L334-T20	5.5	0.33	≤75

DB Series

Has a total withstand voltage rating of 5.5V. Utilizing ELNA's unique flat spring technology, which enhances the reliability of the internal coin cells, this series is ideal for a wide range of applications from consumer appliances to sophisticated instrumentation.



Construction and Dimensions



Specifications	Performance						
Temperature range (°C)			-25 to +7	0			
Capacitance tolerance (%)	-20 to +80						
Internal resistance	Capacitance (F)	0.047	0.1	0.22	0.33	0.47	1.0
at 1KHz	Internal resistance (Ω)	120	75	75	75	30	30
Stability at low & high	Change in capacitance		Within ±30% of value at 20°C				
temperature	Internal resistance	Internal resistance		Less than five times of the value at 20°C			
		iiii					
	Test time		1000 hrs				
Endurance	Change in capacitance		Within $\pm 30\%$ of the initial measured value				
(70°C)	Internal resistance		Within four times the initial specified value				
Max. storage temp. (70°C)		Test time 1	000hrs. Sam	e as Endura	ance		

Standard Ratings

ELNA Part No.	Rated Volt (V)	Capacitance (F)	Internal Resistance (Ω)
DB-5R5D473	5.5	0.047	≤120
DB-5R5D104	5.5	0.1	≤75
DB-5R5D224	5.5	0.22	≤75
DB-5R5D334	5.5	0.33	≤75
DB-5R5D474	5.5	0.47	≤30
DB-5R5D105	5.5	1.0	≤30

219

DYNACAP - Double Layer Capacitor

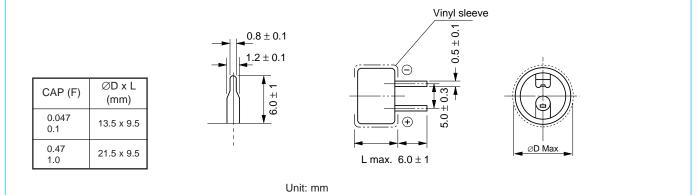
DK Series

ELNA®

The DK Series is composed of three coin cells that incorporate ELNA flat spring technology, and delivers a rated voltage of 6.3V. It is ideal for 6 volt circuits traditionally using two lithium or five ni-cad batteries in series.



Construction and Dimensions



Performance					
	-25 to +70				
	-20 to +80				
Capacitance (F)	0.047	0.1	0.47	1.0	
Internal resistance (Ω)	300	200	50	30	
Change in capacitance	Within ±30% of value at 20°C				
Internal resistance	Less th	Less than five times of the value at 20°C			
Test time	est time 1000 hrs				
Change in capacitance	Within ±	Within ±30% of the initial measured value			
Internal resistance	Within four times the initial specified value				
	Internal resistance (Ω) Change in capacitance Internal resistance Test time Change in capacitance	-25 to - -20 to - Capacitance (F) 0.047 Internal resistance (Ω) 300 Change in capacitance W Internal resistance Less th Test time Change in capacitance Change in capacitance Within ±	-25 to +70 -20 to +80 Capacitance (F) 0.047 0.1 Internal resistance (Ω) 300 200 Change in capacitance Within ±30% of 1 Internal resistance Less than five times c Test time 1000 Change in capacitance Within ±30% of the ini	-25 to +70 -20 to +80 Capacitance (F) 0.047 0.1 0.47 Internal resistance (Ω) 300 200 50 Change in capacitance Within ±30% of value at 20°C Internal resistance Less than five times of the value at 2 Test time 1000 hrs Change in capacitance Within ±30% of the initial measured v	

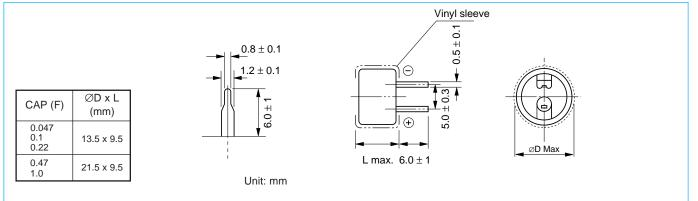
ELNA Part No.	Rated Volt (V)	Capacitance (F)	Internal Resistance (Ω)
DK-6R3D473	6.3	0.047	≤300
DK-6R3D104	6.3	0.1	≤200
DK-6R3D474	6.3	0.47	≤50
DK-6R3D105	6.3	1.0	≤30

DH Series

DH Series is the most reliable of its type in the industry, with a guaranteed 1,000 hours life between charges at 85°C. A rated voltage of 5.5V is achieved by internally joining three coin cells incorporating ELNA flat spring technology. It is ideal for equipment operating at 40°C or higher.



Construction and Dimensions



Specifications	Performance					
emperature range (°C)		-25 to +85				
Capacitance tolerance (%)		-20 to +80				
nternal resistance	Capacitance (F)	0.047	0.1	0.22	0.47	1.0
at 1KHz	Internal resistance (Ω) 300		200 200	120	50	30
Stability at low & high temperature	Change in capacitance Internal resistance		Within ±30% of value at 20°CLess than five times of the value at 20°C			
	Test time Change in capacitance	1000 hrs Within ±30% of the initial measured value				
(85°C)	Internal resistance		Within four times the initial specified value			
Max. storage temp. (85°C)	Т	est time 1000	Ohrs. Same a	s Endurance		

Standard Ratings

0			
ELNA Part No.	Rated Volt (V)	Capacitance (F)	Internal Resistance (Ω)
DH-5R5D473	5.5	0.047	≤300
DH-5R5D104	5.5	0.1	≤200
DH-5R5D224	5.5	0.22	≤120
DH-5R5D474	5.5	0.47	≤50
DH-5R5D105	5.5	1.0	≤30

PH

ELNA[®] DYNACAP – Double Layer Capacitor

DC, DCK Series

This coin-style memory back-up capacitor is ideal for use in devices requiring low-profile design. Select from diameters of 6.8mm, 11.0mm and 18.3mm, with from 0.18 to 2.2F capacitance. This is excellent choice for miniature and sub-miniature applications such as pagers and cellular phones.



Construction and Dimensions

	Series DC	CAP (F) 0.18 0.33 2.2	ØD x L (mm) 6.8 x 2.1 11.0 x 1.6 18.3 x 2.0	L±0.2	•D ± 0.2	Cap Electrode Gasket (Packing) Porous Separator Electrode
Case						

Specifications	Performance				
Series	Series	DC			Series DCK
Temperature range (°C)	–25 to	+70			-10 to +60
Capacitance tolerance (%)	-20 to	+80			-20 to +80
Internal resistance	Capacitance (F)	0.18	0.33	2.2	0.22
at 1KHz	Internal resistance (Ω)	120	40	20	200
Stability at low & high temperature	Change in capacitance Internal resistance		Within ±30% of value at 20°C Less than five times of the value at 20°C		
Endurance (DC: 70°C, DCK: 60°C)	Test time Change in capacitance Internal resistance		1000 hrs Within ±30% of the initial measured value Within four times the initial specified value		
Max. storage temp. (DC: 70°C, DCK: 60°C)		Test time ?	1000hrs. Same	as Enduranc	ce

ELNA Part No.	Rated Volt (V)	Capacitance (F)	Internal Resistance (Ω)
DC-2R5D184	2.5	0.18	≤120
DC-2R4D334	2.4	0.33	≤40
DC-2R4D225	2.4	2.2	≤20
DCK-3R3D224	3.3	0.22	≤200

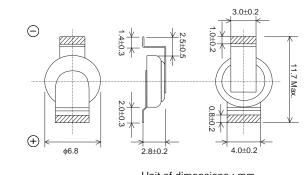
DYNACAP - Double Layer Capacitor

DS DSK Series

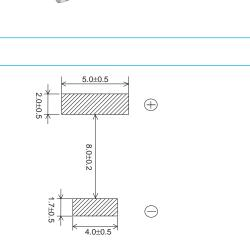
ELNA®

- Re-flow soldering method available.
- 2.5V and 3.3V items available, ideally suited for use back-up.
- Smallest case size with a high capacitance.
- High reliability, safe and, unlike secondary batteries, pollution free.
- Unlike batteries, the number of charging/discharging cycles is unlimited and rapid charging/discharging is possible.

Construction and Dimensions



Unit of dimensions : mm Hatched parts are solder plated



Recommended land pattern size

Specifications	Performance						
Series		Series DS	DSK				
Temperature range (°C)		-25 to +70	-10 to +60				
Capacitance tolerance (%)		-20 to +80	-20 to +80				
Internal resistance at 1KHz	Capacitance (F) Internal resistance (S	2)	0.18	0.22 200			
Stability at low & high temperature	Change in capacitance Internal resistance	Within ±30% of value at 20°CLess than five times of the value at 20°C		Within ±50% of value at 20°C Less than five times of the initial sp			
Endurance (DS: 70°C, DSK: 60°C)	Test time Change in capaci Internal resistan			nitial measured value			
Max. storage temp. (DS: 70°C, DSK: 60°C)	Test time 1000hrs. Same as Endurance						

Standard Ratings

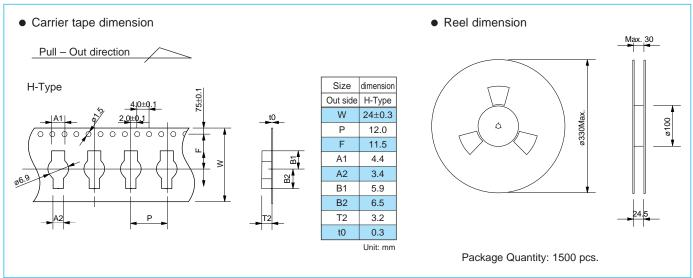
ELNA Part No.	Rated Volt (V)	Capacitance (F)	Internal Resistance (Ω)
DS-2R5H184-H	2.5	0.18	120
DSK-3R3H224-H	3.3	0.22	220

223

DS, DSK

DS, DSK Series

Taping



Recommended soldering conditions

Methods

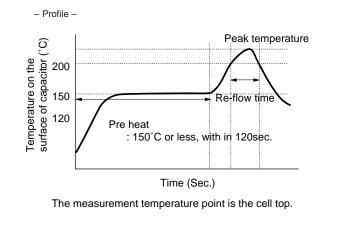
See the following.

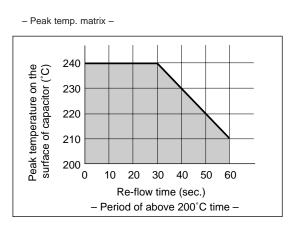
Methods	Re-flow soldering	Soldering iron	Flowm soldering
Application	0	0	Х

Methods

Iron tip temperature shall be 350±5°C within the duration 3 seconds.

• Re-flow soldering conditions





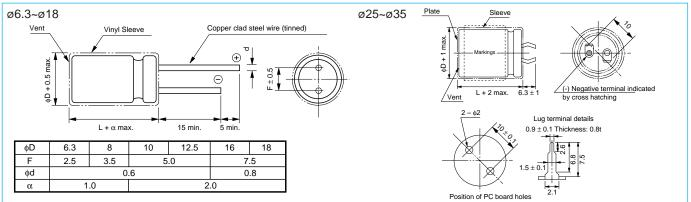
DZ Series

ELNA®

The DZ Series is an entirely new type of high current capacitor that has extremely low internal resistance (only 10% of standard double layer caps), capable of undergoing virtually unlimited charge/discharge cycles with no deterioration. With capacitance ranging from 1.0 to 100F and internal resistance from \leq 0.08 to 1.0 ohms, they are ideal for CMOS backup, or they can function as a simple power supply.



Construction and Dimensions



Specifications	Performance						
Temperature range (°C)	-40 to +70						
Capacitance tolerance (%)	-20 to +80						
	Capacitance (F)	1.0	3.3	4.7	10	50	100
Internal resistance at 1KHz	Internal resistance (Ω)	1.0	0.3	0.2	0.1	0.08	0.08
Stability at low & high temperature	Change in capacitance (-25 to 70° Internal resistance (-40 to 70°C)		Within $\pm 30\%$ of value at $20^\circ C$ Less than five times of the value at $20^\circ C$				
	Test time 1000 hrs						
Endurance (70°C)	Change in capacitance		Within $\pm 30\%$ of the initial measured value				
(10 0)	Internal resistance	Internal resistance Within four times the initial specified value				e	
Max. storage temp. (70°C)	Test time 1000hrs. Same as Endurance						

Standard Ratings

Rated Volt (V)	Capacitance (F)	Internal Resistance (Ω)	øD x L (mm)
2.5	1.0	≤1.00	ø8.0 x 22.0
2.5	3.3	≤0.30	ø12.5 x 23.0
2.5	4.7	≤0.20	ø12.5 x 31.5
2.5	10	≤0.10	ø18.0 x 35.0
2.5	50	≤0.08	ø25.0 x 40.0
2.5	100	≤0.08	ø35.0 x 50.0
	2.5 2.5 2.5 2.5 2.5 2.5 2.5	2.5 1.0 2.5 3.3 2.5 4.7 2.5 10 2.5 50	2.5 1.0 ≤ 1.00 2.5 3.3 ≤ 0.30 2.5 4.7 ≤ 0.20 2.5 10 ≤ 0.10 2.5 50 ≤ 0.08

225

DYNACAP - Double Layer Capacitor

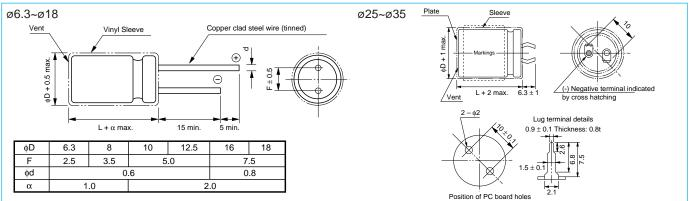
DZ-N Series

ELNA®

The DZ Series is an entirely new type of high current capacitor that has extremely low internal resistance (only 10% of standard double layer caps), capable of undergoing virtually unlimited charge/discharge cycles with no deterioration. With capacitance ranging from 1.0 to 100F and internal resistance from ≤ 0.01 to 0.12 ohms, they are ideal for CMOS backup, or they can function as a simple power supply.



Construction and Dimensions



Specifications	Performance						
Temperature range (°C)	-40 to +70						
Capacitance tolerance (%)	-20 to +80						
	Capacitance (F)	1.0	3.3	4.7	10	50	100
Internal resistance at 1KHz	Internal resistance (Ω)	0.12	0.08	0.06	0.04	0.02	0.01
Stability at low & high	Change in capacitance (-25 to 70°C)		Within ±30% of value at 20°C				
temperature	Internal resistance (-40 to 70°C)	Internal resistance (-40 to 70°C) Less than five times of the value at 20°C					
	Test time		1000 hrs				
Endurance (70°C)	Change in capacitance		Within $\pm 30\%$ of the initial measured value				
(70 C)	Internal resistance Within four times the initial specified value				9		
Max. storage temp. (70°C)	Test time 1000hrs. Same as Endurance						

etandara rtalinge				
ELNA Parts No.	Rated Volt (V)	Capacitance (F)	Internal Resistance (Ω)	øD x L (mm)
DZ-2R5D105N	2.5	1.0	≤0.12	ø8.0 x 22.0
DZ-2R5D335N	2.5	3.3	≤0.08	ø12.5 x 23.0
DZ-2R5D475N	2.5	4.7	≤0.06	ø12.5 x 31.5
DZ-2R5D106N	2.5	10	≤0.04	ø18.0 x 35.0
DZ-2R5D506N	2.5	50	≤0.02	ø25.0 x 40.0
DZ-2R5D107N	2.5	100	≤0.01	ø35.0 x 50.0